

GENERAL APTITUDE

Q. No. 1 – 5 Carry One Mark Each

1.	Func	Functions F(a,b) and G(a,b) are defined as follows:							
	F(a,b	$F(a,b) = (a-b)^2$ and $G(a,b) = a-b $, where $ x $ represents the absolute value of x.							
	What	would be the value of G(F	F(1,3), G(1,3))?						
	(A)	2 (B)	4	(C)	6 (D) 36				
Ansv	ver:	(A)							
2.	"Sinc	e you have gone off the	, the		sand is likely to damage the car."				
	The v	words that best fill the blanks in the above sentence are							
	(A)	course, coarse		(B)	course, course				
	(C)	coarse, course		(D)	coarse, coarse				
Ansv	ver:	(A)							
3.	"A common misconception among writers is that sentence structure mirrors thought; the more the								
	structure, the more complicated the ideas."								
	The word that best fills the blank in the above sentence is								
	(A)	detailed		(B)	simple				
	(C)	clear		(D)	convoluted				
Ansv	ver:	(D)							
4.	4. For what values of k given below is $\frac{(k+2)^2}{k-3}$ an integer?								
	(A)	4,8,18		(B)	4, 10, 16				
	(C)	4,8,28		(D)	8, 26, 28				
Answer:		(C)							



- 5. The three roots of the equation f(x) = 0 are $x = \{-2, 0, 3\}$. What are the three values of x for which f(x-3) = 0?
 - (A) -5, -3, 0 (B) -2, 0, 3 (C) 0, 6, 8
- (D) 1, 3, 6

Answer: (D)

Q. No. 6 – 10 Carry Two Marks Each

- A class of twelve children has two more boys than girls. A group of three children are randomly picked from **6.** this class to accompany the teacher on a field trip. What is the probability that the group accompanying the teacher contains more girls than boys?
 - (A) 0
- (B) 864
- (C)

Answer: **(B)**

- 7. An e-mail password must contain three characters. The password has to contain one numeral from 0 to 9, one upper case and one lower case character from the English alphabet. How many distinct passwords are possible?
 - (A) 6,760
- 13,520 (B)
- (C) 40,560
- 1.05,456 (D)

Answer: **(C)**

- 8. In a certain code, AMCF is written as EQGJ and NKUF is written as ROYJ. How will DHLP be written in that code?
 - (A) RSTN
- (B) TLPH
- (C) HLPT
- (D) **XSVR**

Answer: **(C)**

9. A designer uses marbles of four different colours for his designs. The cost of each marble is the same, irrespective of the colour. The table below shows the percentage of marbles of each colour used in the



current design. The cost of each marble increased by 25%. Therefore, the designer decided to reduce equal numbers of marbles of each colour to keep the total cost unchanged.

Blue	Black	Red	Yellow
40%	25%	20%	15%

What is the percentage of blue marbles in the new design?

- (A) 35.75
- (B) 40.25
- (C) 43.75
- (D) 46.25

Answer: (C)

- 10. P,Q,R and S crossed a lake in a boat that can hold a maximum of two persons, with only one set of oars. The following additional facts are available.
 - (i) The boat held two persons on each of the three forward trips across the lake and one person on each of the two return trips.
 - (ii) P is unable to row when someone else is in the boat.
 - (iii) Q is unable to row with anyone else except R.
 - (iv) Each person rowed for at least one trip.
 - (v) Only one person can row during a trip.

Who rowed twice?

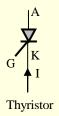
- (A) P
- (B) Q
- (C) R
- (D) S

Answer: (C)

ELECTRICAL ENGINEERING

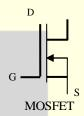
Q. No. 1 – 25 Carry One Mark Each

- 1. Four power semiconductor devices are shown in the figure along with their relevant terminals. The devices
 - (s) that can carry dc current continuously in the direction shown when gated appropriately is (are)









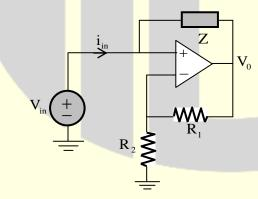
- (A) Triac only
- (C) Triac and GTO

- (B) Triac and MOSFET
- (D) Thyristor and Triac

Answer: (B)

Click here to watch video explanation

2. The op-amp shown in the figure is ideal. The input impedance $\frac{V_{in}}{I_{in}}$ is given by



- (A) $Z\frac{R_1}{R_2}$
- (B) $-Z\frac{R_2}{R_1}$
- (C) Z
- $(D) -Z \frac{R_1}{R_1 + R_2}$

Answer: (B)



3. Two wattmeter method is used for measurement of power in a balanced three phase load supplied from a balanced three phase system. If one of the wattmeters reads half of the other (both positive), then the power factor of the load is

(A) 0.532

(B) 0.632

(C) 0.707

(D) 0.866

Answer: (D)

4. The graph of a network has 8 nodes and 5 independent loops. The number of branches of the graph is

(A) 11

(B) 12

(C) 13

(D) 14

Answer: (B)

5. A continuous time input signal x(t) is an eigen function of an LTI system, if the output is

(A) kx(t), where k is an eigen value

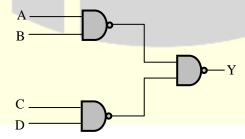
(B) $ke^{j\omega t}x(t)$, where k is an eigen value and $e^{j\omega t}$ is a complex exponential signal.

(C) $x(t)e^{j\omega t}$, where $e^{j\omega t}$ is a complex exponential signal

(D) $kH(\omega)$, where k is an eigen value and $H(\omega)$ is a frequency response of the system

Answer: (A)

6. In the logic circuit shown in the figure, Y is given by



(A) Y = ABCD

(B) Y(A+B)(C+D)

 $(C) \qquad Y = A + B + C + D$

(D) $Y \equiv AB + CD$

Answer: (D)

- 7. The value of the integral $\oint_C \frac{z+1}{z^2-4} dz$ in counter clockwise direction around a circle C of radius 1 with center at the point z = -2 is
 - (A) $\frac{\pi i}{2}$
- (B) 2πi
- (C) $-\frac{\pi i}{2}$

(D) $-2\pi i$

Answer: (A)

Click here to watch video explanation

8. Let f be a real valued function of a real variable defined as f(x) = x-[x], where [x] denotes the largest integer less than or equal to x. The value of $\int_{0.25}^{1.25} f(x) dx$ is _____. (up to 2 decimal places).

Answer: (0.5)

Click here to watch video explanation

- 9. The value of the directional derivative of the function $\phi(x,y,z) = xy^2 + yz^2 + zx^2$ at the point (2,-1, 1) in the direction of the vector $\mathbf{p} = \mathbf{i} + 2\mathbf{j} + 2\mathbf{k}$ is
 - (A) 1
- (B) 0.95
- (C) 0.93
- (D) 0.9

Answer: (A)

Click here to watch video explanation

10. Match the transfer functions of the second order systems with the nature of the systems given below.

Transfer functions

P.
$$\frac{15}{s^2 + 5s + 15}$$

$$Q. \qquad \frac{25}{s^2 + 10s + 25}$$

R.
$$\frac{35}{s^2 + 18s + 35}$$

- (A) P-I, Q-II, R-III
- (C) P-III, Q-II, R-I

- Nature of system
- I. Overdamped
- II. Critically damped
- III. Underdamped
- (B) P-II, Q-I, R-III
- (D) P-III, Q-I, R-II

Answer: (C)



11.	A 1000×1000 bus admittance matrix for an electric power system has 8000 non-zero elements. The
	minimum number of branches (transmission lines and transformers) in this system are (up to 2
	decimal places).

Answer: (3500)

Click here to watch video explanation

- 12. A single phase 100kVA, 1000 V/100V, 50Hz transformer has a voltage drop of 5% across its series impedance at full load. Of this, 3% is due to resistance. The percentage regulation of the transformer at full load with 0.8 lagging power factor is
 - (A) 4.8
- (B) 6.8
- (C) 8.8
- (D) 10.8

Answer: (A)

Click here to watch video explanation

- 13. Let f be a real valued function of a real variable defined as $f(x) = x^2$ for $x \ge 0$, and $f(x) = -x^2$ for x < 0. Which one of the following statements is true?
 - (A) f(x) is discontinuous at x=0.
 - (B) f(x) is continuous but not differentiable at x=0
 - (C) f(x) is differentiable but its first derivative is not continuous at x=0.
 - (D) f(x) is differentiable but its first derivative is not differentiable at x=0.

Answer: (D)

Click here to watch video explanation

- 14. A positive charge of 1nC is placed at (0, 0, 0.2) where all dimensions are in metres. Consider the x-y plane to be a conducting ground plane. Take $\epsilon_0 = 8.85 \times 10^{-12} \text{F/m}$. The Z component of the E field at (0, 0, 0.1) is closest to
 - (A) 899.18V/m

(B) -899.18V/m

(C) 999.09V/m

(D) -999.09 V/m

Answer: (D)

15. A separately excited dc motor has an armature resistance R_a =0.05 Ω . The field excitation is kept constant. At an armature voltage of 100V, the motor produces a torque of 500Nm at zero speed. Neglecting all mechanical losses, the no-load speed of the motor (in radian/s) for an armature voltage of 150 V is ____ (up to 2 decimal places).

Answer: (600)

Click here to watch video explanation

- **16.** In a salient pole synchronous motor, the developed reluctance torque attains the maximum value when the load angle in electrical degrees is
 - (A) 0
- (B) 45
- (C) 60
- (D) 90

Answer: (B)

Click here to watch video explanation

- 17. Consider a lossy transmission line with V_1 and V_2 as the sending and receiving end voltages, respectively. Z and X are the series impedance and reactance of the line, respectively. The steady-state stability limit for the transmission line will be
 - (A) greater than $\left| \frac{V_1 V_2}{X} \right|$

(B) less than $\left| \frac{V_1 V_2}{X} \right|$

(C) equal to $\left| \frac{V_1 V_2}{X} \right|$

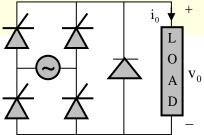
(D) equal to $\left| \frac{V_1 V_2}{Z} \right|$

Answer: (B)

Click here to watch video explanation

18. A single phase fully controlled rectifier is supplying a load with an anti-parallel diode as shown in the figure.

All switches and diodes are ideal. Which one of the following is true for instantaneous load voltage and current?



(A)
$$v_0 \ge 0 \& i_0 < 0$$

(B)
$$v_0 < 0 \& i_0 < 0$$

(C)
$$v_0 \ge 0 \& i_0 \ge 0$$

(D)
$$v_0 < 0 \& i_0 \ge 0$$

Answer: (C)

Click here to watch video explanation

19. Consider a unity feedback system with forward transfer function given by

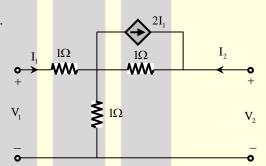
$$G(s) = \frac{1}{(s+1)(s+2)}$$

The steady state error in the output of the system for a unit step input is _____ (up to 2 decimal places).

Answer: (0.67)

20. In the two-port network shown, the h_{11} parameter (where $h_{11} = \frac{V_1}{I_1}$ when $V_2 = 0$) in ohms is _____ (up

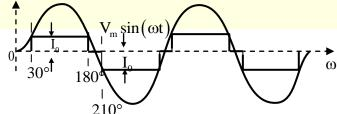
to 2 decimal places).



Answer: (0.5)

21. The waveform of the current drawn by a semi-converter from a sinusoidal AC voltage source is shown in the figure.

voltage and current

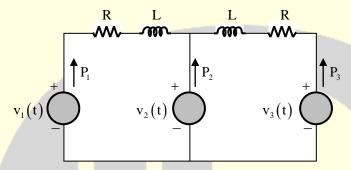


If $I_0=20$ A, the rms value of fundamental component of the current is ______ A (up 2 decimal places).

Answer: (17.39)

Click here to watch video explanation

22. In the figure, the voltages are $v_1(t) = 100\cos(\omega t)$, $v_2(t) = 100\cos(\omega t + \pi/18)$ and $v_3(t) = 100\cos(\omega t + \pi/36)$.



The circuit is in sinusoidal steady state, and $R \ll \omega L$. P_1 , P_2 and P_3 are the average power outputs. Which one of the following statements is true?

(A)
$$P_1 = P_2 = P_3 = 0$$

(B)
$$P_1 < 0, P_2 > 0, P_3 > 0$$

(C)
$$P_1 < 0, P_2 > 0, P_3 < 0$$

(D)
$$P_1>0, P_2<0, P_3>0$$

Answer: (C)

Click here to watch video explanation

23. Consider a non singular 2×2 square matrix A. If trace (A) = 4 and trace (A²) = 5, the determinant of the matrix A is ____ (up to 1 decimal place).

Answer: (5.5)

Click here to watch video explanation

24. The series impedance matrix of a short three phase transmission line in phase coordinates is $\begin{bmatrix} Z_s & Z_m & Z_m \\ Z_m & Z_s & Z_m \end{bmatrix}.$ $\begin{bmatrix} Z_m & Z_m & Z_m \end{bmatrix}.$

If the positive sequence impedance is $(1+j10)\Omega$, and the zero sequence is $(4+j31)\Omega$. Then the imaginary part of Z_m (in Ω) is _____ (up to 2 decimal places).

Answer: (7)



25. The positive, negative and zero sequence impedances of a 125 MVA, three phase, 15.5kV, star-grounded, 50Hz generator are j0.1 pu, j0.05 pu and j0.01 pu respectively on the machine rating base. The machine is unloaded and working at the rated terminal voltage. If the grounding impedance of the generator is j0.01 pu, then the magnitude of fault current for a b-phase to ground fault (in kA) is ______ (up to 2 decimal places).

Answer: (73.51)

Click here to watch video explanation

Q. No. 26 – 55 Carry Two Marks Each

26. The signal energy of the continuous time signal

$$x(t) = [(t-1)u(t-1)] - [(t-2)u(t-2)] - [(t-3)u(t-3)] + [(t-4)u(t-4)]is$$

- (A) $\frac{11}{3}$
- (B) $\frac{7}{3}$
- (C) $\frac{1}{3}$
- (D) $\frac{5}{3}$

Answer: (D)

- 27. A 0-1 Ampere moving iron ammeter has an internal resistance of 50 $\,\mathrm{m}\Omega$ and inductance of 0.1mH. A shunt coil is connected to extend its range to 0-10 Ampere for all operating frequencies. The time constant in milliseconds and resistance in $\,\mathrm{m}\Omega$ of the shunt coil respectively are
 - (A) 2, 5.55

(B) 2,1

(C) 2.18,0.55

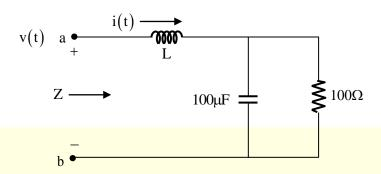
(D) 11.1,2

Answer: (A)

28. The voltage v(t) across the terminals a and b as shown in the figure, is a sinusoidal voltage having a frequency $\omega = 100 \text{ radians/s}$.

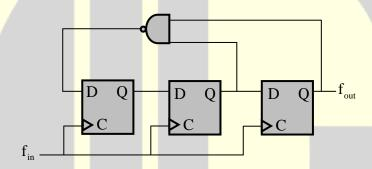
When the inductor current i(t) is in phase with the voltage v(t), the magnitude of the impedance $Z(in \Omega)$ seen between the terminals a and b is _____ (up to 2 decimal places).





Answer: (50)

29. Which one of the following statements is true about the digital circuit shown in the figure?



- (A) It can be used for dividing the input frequency by 3
- (B) It can be used for dividing the input frequency by 5
- (C) It can be used for dividing the input frequency by 7
- (D) It cannot be reliably used by as a frequency divider due to disjoint internal cycles

Answer: (B)

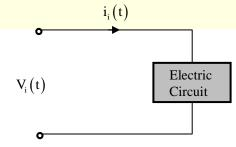
30. The voltages across the circuit in the figure, and the current through it are given that the following

expressions:

$$V_{_{i}}\!\left(t\right)\!=\!5\!-\!10cos\!\left(\omega t\!+\!60^{\circ}\right)$$
 and

$$i_1(t) = 5 + X\cos(\omega t)$$

where $\omega = 100\pi$ rad/sec.

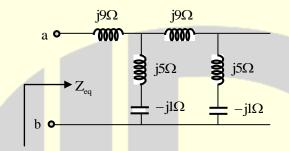




If the average power delivered to the circuit is zero then the value of X (in ohm) is _____ (upto two decimal places)

Answer: (10)

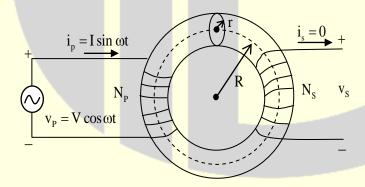
31. The equivalent impedance Z_{eq} for the infinite ladder circuit shown in the figure is



- (A) $j12\Omega$
- (B) $-j12\Omega$
- (C) $j13\Omega$
- (D) 13Ω

Answer: (A)

32. A transformer with toroidal core of permeability μ is shown in the figure.



Assuming uniform flux density across the circular core cross-section of radius $r \ll R$, and neglecting any leakage flux, the best estimate for the mean radius R is

(A) $\frac{\mu V r^2 N_p^2 \omega}{I}$

(B) $\frac{\mu Ir^2 N_p V_s \omega}{V}$

(C) $\frac{\mu V r^2 N_p^2 \omega}{2I}$

(D) $\frac{\mu I r^2 N_p^2 \omega}{2V}$

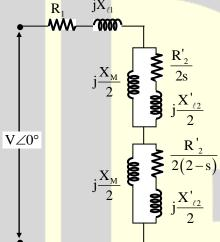
Answer: (D)



- 33. The number of roots of the polynomial, $s^7 + s^6 + 7s^5 + 14s^4 + 31s^3 + 73s^2 + 25s + 200$ in the open left half of the complex plane is
 - (A) 3
- (B) 4
- (C) 5
- (D) 6

Answer: (A)

34. The equivalent circuit of a single phase induction motor is shown in the figure, where the parameters are $R_1 = R_2 = X_{\ell 1} = X_{\ell 2} = 12\Omega$, $X_M = 240\Omega$ and s is the slip. At no load, the motor speed can be approximated to be the synchronous speed.



The no-load lagging power factor of the motor is _____ (up to 3 decimal places).

Answer: (0.108)

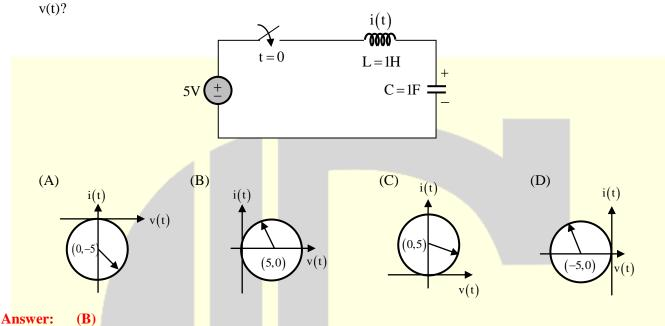
Click here to watch video explanation

35. A 3-phase 900kVA, $3kV/\sqrt{3}kV$ (Δ/Y), 50 Hz transformer has primary (high voltage side) resistance per phase of 0.3 Ω and secondary (low voltage side) resistance per phase of 0.02 Ω , Iron loss of the transformer is 10kW. The full load % efficiency of the transformer operated at unity power factor is _____ (up to 2 decimal places).

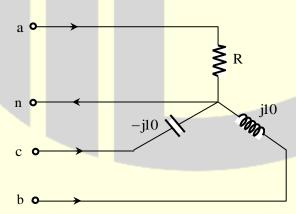
Answer: (97.36)



36. A DC voltage source is connected to a series L-C circuit by turning on the switch S at time t = 0 as shown in the figure. Assume i(0)=0, v(0)=0. Which one of the following circular loci represents the plot of i(t) versus v(t)?



37. A three-phase load is connected to a three-phase balanced supply as shown in the figure.

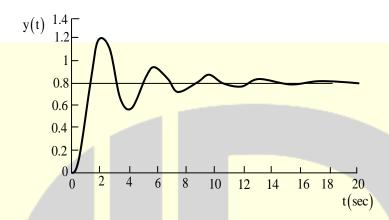


If $V_{an} = 100 \angle 0^{\circ}V$, $V_{bn} = 100 \angle -120^{\circ}V$ and $V_{cn} = 100^{\circ}\angle -240^{\circ}V$ (angles are considered positive in the anti-clockwise direction), the value of R for zero current in the neutral wire is ______ Ω (up to 2 decimal places).

Answer: (5.77)



38. The unit step response y(t) of a unity feedback system with open loop transfer function G(s) H(s) $= \frac{K}{(s+1)^2(s+2)}$ is shown in the figure.



The value of k is _____ (up to 2 decimal places).

Answer: (8)

39. The Fourier transform of a continuous time signal x(t) is given by

$$X(\omega) = \frac{1}{(10 + j\omega)^2}, -\infty < \omega < \infty,$$

Where $j = \sqrt{-1}$ and ω denotes frequency. Then the value of $|\ell nx(t)|$ t = 1 is _____ (up to 1 decimal place). (In denotes the logarithm to base e).

Answer: (10)

40. Consider a system governed by the following equations

$$\frac{dx_{1}(t)}{dt} = x_{2}(t) - x_{1}(t)$$

$$\frac{dx_{2}(t)}{dt} = x_{1}(t) - x_{2}(t)$$

The initial conditions are such that $x_1(0) < x_2(0) < \infty$. Let $x_{1f} = \lim_{t \to \infty} x_1(t)$ and $x_{2f} = \lim_{t \to \infty} x_2(t)$. Which one of the following is true?



$$(A) x_{1f} < x_{2f} < \infty$$

(B)
$$x_{2f} < x_{1f} < \infty$$

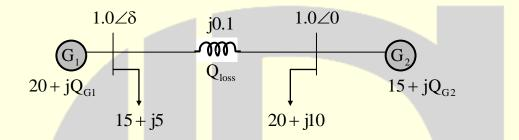
(C)
$$x_{1f} = x_{2f} < \infty$$

(D)
$$x_{1f} = x_{2f} = \infty$$

Answer: (C)

Click here to watch video explanation

41. Consider the two bus power system network with given loads as shown in the figure.



All the values shown in the figure are in per unit. The reactive power supplied by generator G_1 and G_2 are Q_{G1} and Q_{G2} respectively. The per unit values of Q_{G1} , Q_{G2} and line reactive power loss (Q_{loss}) respectively are

(A) 5.00, 12.68, 2.68

(B) 6.34, 10.00, 1.34

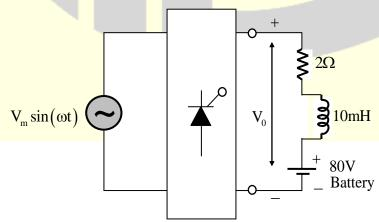
(C) 6.34, 11.34, 2.68

(D) 5.00, 11.34, 1.34

Answer: (C)

Click here to watch video explanation

42. A phase controlled single phase rectifier, supplied by an AC source, feeds power to an R-L-E load as shown in the figure.



GATEFORUM Engineering Success

The rectifier output voltage has an average value given by $V_0 = \frac{V_m}{2\pi}(3 + \cos \alpha)$, where $V_m = 80\pi$ volts and α is the firing angle. If the power delivered to the lossless battery is 1600W, α in degree is _____ (up to 2 decimal places).

Answer: (90)

Click here to watch video explanation

43. The positive, negative and zero sequence impedances of a three phase generator are Z_1 , Z_2 and Z_0 respectively. For a line to line fault with fault impedance Z_f , the fault current is $I_{f1} = kI_f$, where I_f is the fault current with zero fault impedance. The relation between Z_f and k is

(A)
$$Z_f = \frac{(Z_1 + Z_2)(1-k)}{k}$$

(B)
$$Z_f = \frac{(Z_1 + Z_2)(1+k)}{k}$$

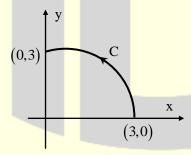
(C)
$$Z_f = \frac{(Z_1 + Z_2)k}{1 - k}$$

(D)
$$Z_f = \frac{(Z_1 + Z_2)k}{1+k}$$

Answer: (A)

Click here to watch video explanation

44. As shown in the figure, C is the arc from the point (3, 0) to the point (0, 3) and the circle $x^2 + y^2 = 9$.



The value of the integral

$$\int_{C} (y^2 + 2yx) dx + (2xy + x^2) dy \text{ is } \underline{\qquad} \text{ (up to 2 decimal places)}.$$

Answer: (0)



- 45. Digital input signals A, B, C with A as the MSB and C as the LSB are used to realize the Boolean function $F = m_0 + m_2 + m_3 + m_5 + m_7$, where m_i denotes the i^{th} minterm. In addition. F has a don't care for m_1 . The simplified expression for F is given by
 - (A) $\bar{A}\bar{C} + \bar{B}C + AC$

(B) $\bar{A} + C$

(C) $\bar{C} + A$

(D) $\bar{A}C + BC + A\bar{C}$

Answer: (B)

46. Let $f(x) = 3x^3 - 7x^2 + 5x + 6$. The maximum value of f(x) over the interval [0,2] is ______ (up to 1 decimal place).

Answer: (12)

Click here to watch video explanation

- 47. The per unit power output of salient-pole generator which is connected to an infinite bus, is given by the expression, $P=1.4\sin\delta+0.15\sin2\delta$, where δ is the load angle. Newton Raphson method is used to calculate the value of δ for P=0.8pu. If the initial guess is 30°, then its value (in degree) at the end of the first iteration is
 - (A) 15°
- (B) 28.48°
- (C) 28.74°

(D) 31.20°

Answer: (C)

Click here to watch video explanation

48. Consider the two continuous-time signals defined below:

$$x_1(t) = \begin{cases} |t|, & -1 \le t \le 1 \\ 0, & \text{otherwise} \end{cases}$$

$$\mathbf{x}_{2}(t) = \begin{cases} 1 - |t|, & -1 \le t \le 1 \\ 0, & \text{otherwise} \end{cases}$$

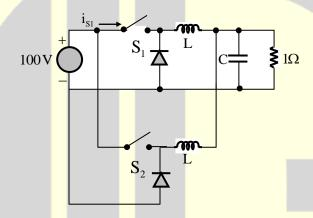
These signals are sampled with a sampling period of T = 0.25 seconds to obtain discrete-time signals $x_1[n]$ and $x_2[n]$, respectively. Which one of the following statements is true?



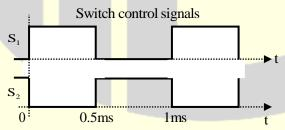
- (A) The energy of $x_1[n]$ is greater than the energy of $x_2[n]$
- (B) The energy of $x_2[n]$ is greater than the energy of $x_1[n]$
- (C) x_1 and $x_2[n]$ have equal energies
- (D) Neither $x_1[n]$ nor $x_2[n]$ is a finite energy signal.

Answer: (A)

49. The figure shows two buck converters connected in parallel.



The common input dc voltage for the converters has a value of 100V. The converters have inductors of identical value.



The load resistance is 1Ω . The capacitor voltage has negligible ripple. Both converters operate in the continuous conduction mode. The switching frequency is 1kHz, and the switch control signals are as shown. The circuit operates in the steady state. Assuming that the converters share the load equally, the average value of i_{S1} , the current of switch S1 (in Ampere), is _____ (up to 2 decimal places).

Answer: (12.5)



50. Let $A = \begin{bmatrix} 1 & 0 & -1 \\ -1 & 2 & 0 \\ 0 & 0 & -2 \end{bmatrix}$ and $B = A^3 - A^2 - 4A + 5I$, where I is the 3×3 identity matrix. The determinant of B is

_____ (up to 1 decimal place).

Answer: (1)

Click here to watch video explanation

51. A 200V DC series motor, when operating from rated voltage while driving a certain load, draws 10A current and runs at 1000 r.p.m. The total series resistance is 1 Ω . The magnetic circuit is assumed to be linear. At the same supply voltage, the load torque is increased by 44%. The speed of the motor in r.pm (rounded to the nearest integer) is ______.

Answer: (825)

Click here to watch video explanation

52. The capacitance of an air filled parallel – plate capacitor is 60pF. When a dielectric slab whose thickness is half the distance between the plates, is placed on one of the plates converting it entirely, the capacitance becomes 86pF. Neglecting the fringing effects, the relative permittivity of the dielectric is _____ (up to 2 decimal places).

Answer: (2.53)

Click here to watch video explanation

53. If C is circle |z| = 4 and $f(z) = \frac{z^2}{(z^2 - 3z + 2)^2}$.

then $\oint_C f(z) dz$ is

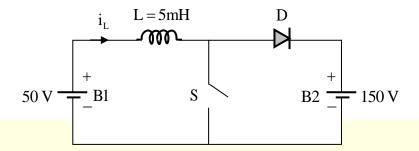
- (A) 1
- (B) 0
- (C) -1
- (D) -2

Answer: (B)

Click here to watch video explanation

54. A dc to dc converter shown in the figure is charging a battery bank. B2 whose voltage is constant at 150 V. B1 is another battery bank whose voltage is constant at 50V.



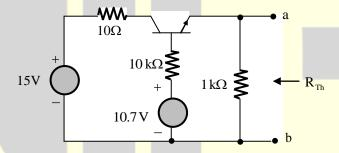


The value of the inductor, L is 5mH and the ideal switch, S is operated with a switching frequency of 5kHz with a duty ratio of 0.4. Once the circuit has attained steady state and assuming the diode D to be ideal, the power transferred from B1 to B2 (in Watt) is ______ (up to 2 decimal places).

Answer: (12)

Click here to watch video explanation

55. In the circuit shown in the figure, the bipolar junction transistor (BJT) has a current gain $\beta = 100$.



The base-emitter voltage drop is a constant, V_{BE} =0.7V. The value of the Thevenin equivalent resistance R_{th} (in Ω) as shown in the figure is _____ (up to 2 decimal places).

Answer: (90.9)

Click here to watch video explanation

*** END OF THE PAPER ***